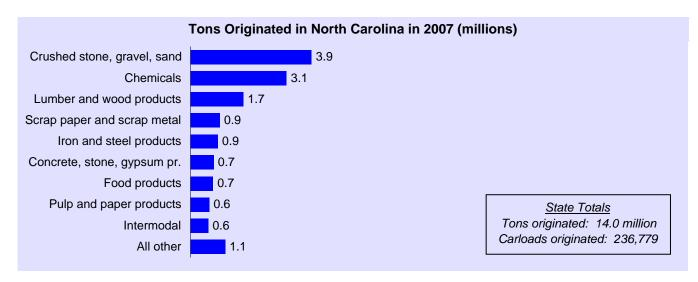
# **North Carolina**

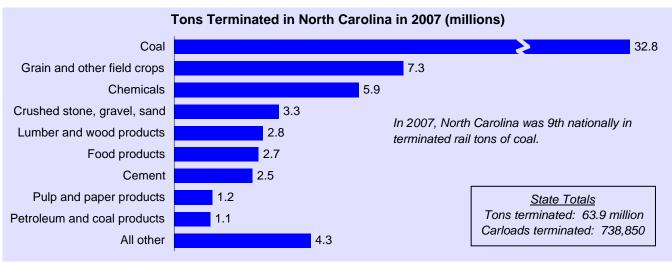
2007

## Freight Railroad Service and Employment

Facilities	Number of Freight Railroads Miles Operated (Excludes Trackage Rights)	23 3,248
Traffic	Total Carloads of Freight Carried Total Tons of Freight Carried	1,544,783 113,127,205
Employment and Earnings	Freight Rail Employees Freight Rail Employee Earnings	2,481 \$159,886,000
	Average Per Freight Rail Employee: Wages Fringe Benefits Total Compensation	\$64,400 <u>\$25,700</u> \$90,100
Railroad Retirement	Railroad Retirement Beneficiaries Railroad Retirement Benefits Paid	10,072 \$160,378,000

### Freight Railroad Traffic





# **North Carolina**

2007

	Mi	iles of	Railroad
Operated	in	North	Carolina

#### Class I Railroads

CSX Transportation	1,121
Norfolk Southern Corp.	1,301
	2 /122

#### **Regional Railroads**

(none)

#### **Local Railroads**

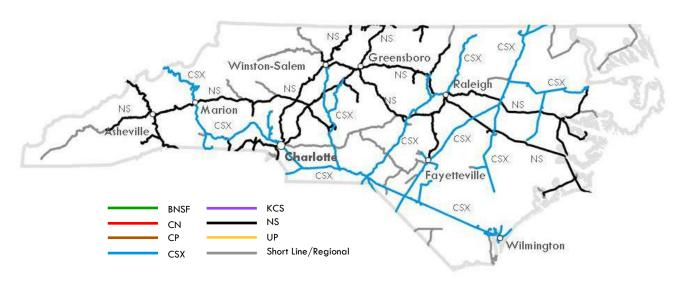
ioodi itaiii oddo	
Aberdeen & Rockfish Railroad	46
Aberdeen, Carolina and Western Rwy. Co.	146
Alexander Railroad	19
Atlantic & Western Railway	11
Caldwell County Railroad Co.	17
Carolina Coastal Railway, Inc.	159
Carolina Southern Railroad Co.	37
Chesapeake & Albemarle Railroad Co.	44
Great Smoky Mountains Railroad, Inc.	53
Laurinburg & Southern Railroad	35
Nash County Railroad Corp.	20
Thermal Belt Railway	7
Yadkin Valley Railroad Co.	93
_	687

North Carolina		Miles Operated		
Totals	Number	Excluding	Including	
	of Freight	Trackage	Trackage	
_	Railroads	Rights	Rights	
Class I	2	2,334	2,422	
Regional	0	0	0	
Local	13	678	687	
Switching & Terminal	8	236	236	
Total	23	3,248	3,345	

#### Miles of Railroad Operated in North Carolina

#### Switching & Terminal Railroads

Cape Fear Railways	16
Clinton Terminal Railroad Co.	4
High Point, Thomasville & Denton RR	34
Morehead & South Fork Railroad Co., Inc.	10
North Carolina & Virginia Railroad Co	48
Virginia Southern Railroad	20
Wilmington Terminal Railroad, LP	17
Winston-Salem Southbound Railway	87
·	236



Map shows rail line ownership based on 2008 National Transportation Atlas Database published by the U.S. DOT's Bureau of Transportation Statistics.

Class I Railroad – A railroad with 2007 operating revenues of at least \$359.6 million. Regional Railroad – A non-Class I line-haul railroad operating 350 or more miles of road and/or with revenues of at least \$40 million. Local Railroad – A railroad which is neither a Class I nor a Regional Railroad and is engaged primarily in line-haul service. Switching & Terminal Railroad – A non-Class I railroad engaged primarily in switching and/or terminal services for other railroads. Railroads operating are as of December 31, 2007. Some mileage figures may be estimated.